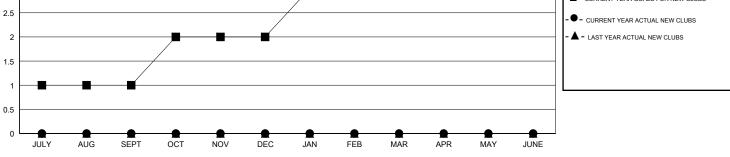
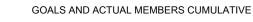
MONTHLY MEMBERSHIP PROGRESS REPORT

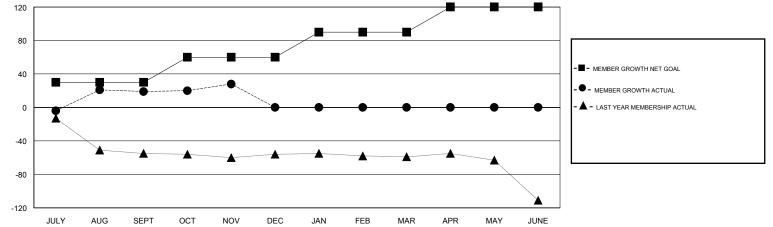
District 110AN

Results as of: 11/30/2019

GMT:		L	OCATION NETHER	LANDS			GMT CA	
	Club	DS			Ме	Members		
	RESULTS FOR 2019-2020 RESULTS FOR 2019-2020							
QUARTER	NEW CLUB GOAL	NEW CLUBS	DROPPED CLUBS	QUARTER	MEMBER GROWTH NET GOAL	MEMBER GROWTH ACTUAL	DROPPED MEMBERS ACTUAL (including transfers)	
JULY/AUG/SEPT	1	0	0	JULY/AUG/SEPT	30	40	21	
DCT/NOV/DEC	1	0	0	OCT/NOV/DEC	30	15	6	
JAN/FEB/MAR	1	0	0	JAN/FEB/MAR	30	0	0	
APR/MAY/JUNE	1	0	0	APR/MAY/JUNE	30	0	0	
4	G	OALS AND ACTU	JAL NEW CLUBS CUN		╞───╋───╋──┐			
3.5								
3						CURRENT YEAR GOALS F	OR NEW CLUBS	







DROPPED CLUBS: 0	28 CLUBS OF 66 ADDED 1 OR MORE NEW MEMBERS	GENDER DISTRIBUTION		
		MALE	1,271 (86.17%)	
	-	FEMALE	204 (13.83%)	
DROPPED MEMBERS				
DECEASED 6	CLICK HERE FOR CUMULATIVE	TOTAL FAMILY UNIT MEMBERS		0
CLUB CANCELLED C	MEMBERSHIP DATA	FAMILY MEMBERS PAYING HALF		
OTHER 21				0
TOTAL 27				

© Copyright 2019, Lions Clubs International, All Rights Reserved.